Interprocedural analyses and optimizations

Costs of procedure calls

- · Up until now, we treated calls conservatively:
 - make the flow function for call nodes return top
 - start iterative analysis with incoming edge of the CFG set to top
 - This leads to less precise results: "lost-precision" cost

· Calls also incur a direct runtime cost

- cost of call, return, argument & result passing, stack frame maintainance
- "direct runtime" cost

Addressing costs of procedure calls

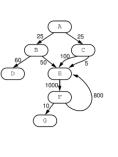
- Technique 1: try to get rid of calls, using inlining and other techniques
- Technique 2: interprocedural analysis, for calls that are left

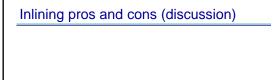
Inlining

- · Replace call with body of callee
- Turn parameter- and result-passing into assignments
 - do copy prop to eliminate copies
- Manage variable scoping correctly
 rename variables where appropriate

Program representation for inlining

- Call graph
 - nodes are proceduresedges are calls, labelled by
- invocation counts/frequencyHard cases for builing call
- graph
- calls to/from external routines
 calls through pointers, function
- values, messages
- Where in the compiler should inlining be performed?





Inlining pros and cons

· Pros

- eliminate overhead of call/return sequence
- eliminate overhead of passing args & returning results
- can optimize callee in context of caller and vice versa
- Cons
 - can increase compiled code space requirements
 - can slow down compilation
 - recursion?
- Virtual inlining: simulate inlining during analysis of caller, but don't actually perform the inlining

Which calls to inline (discussion)

What affects the decision as to which calls to inline?

Which calls to inline

- What affects the decision as to which calls to inline?
 - size of caller and callee (easy to compute size before inlining, but what about size after inlining?)
 - frequency of call (static estimates or dynamic profiles)
 - call sites where callee benefits most from optimization (not clear how to quantify)
 - programmer annotations (if so, annotate procedure or call site? Also, should the compiler really listen to the programmer?)

Inlining heuristics

- Strategy 1: superficial analysis
 - examine source code of callee to estimate space costs, use this to determine when to inline
 - doesn't account for post-inlining optimizations
- · How can we do better?

Inlining heuristics

- Strategy 2: deep analysis
 - perform inlining
 - perform post-inlining analysis/optimizations
 - estimate benefits from opts, and measure code space after opts
 - undo inlining if costs exceed benefits
 - better accounts for post-inlining effects
 - much more expensive in compile-time
- · How can we do better?

Inlining heuristics

- Strategy 3: amortized version of 2
 [Dean & Chambers 94]
 - perform strategy 2: an inlining "trial"
 - record cost/benefit trade-offs in persistent database
 - reuse previous cost/benefit results for "similar" call sites

Inlining heuristics

- · Strategy 4: use machine learning techniques
- For example, use genetic algorithms to evolve heuristics for inlining
 - fitness is evaluated on how well the heuristics do on a set of benchmarks
 - cross-populate and mutate heuristics
- Can work surprisingly well to derive various heuristics for compilers

Another way to remove procedure calls

int f(...) {
 if (...) return g(...);
 ...
 return h(i(....), j(...));

Tail call eliminiation

- Tail call: last thing before return is a call

 callee returns, then caller immediately returns
- Can splice out one stack frame creation and destruction by jumping to callee rather than calling
 - callee reuses caller's stack frame & return address
 - callee will return directly to caller's caller
 - effect on debugging?

Tail recursion elimination

• If last operation is self-recursive call, what does tail call elimination do?

Tail recursion elimination

- If last operation is self-recursive call, what does tail call elimination do?
- Transforms recursion into loop: tail recursion elimination
 - common optimization in compilers for functional languages
 - required by some language specifications, eg Scheme
 - turns stack space usage from O(n) to O(1)

Addressing costs of procedure calls

- Technique 1: try to get rid of calls, using inlining and other techniques
- Technique 2: interprocedural analysis, for calls that are left

Interprocedural analysis

- Extend intraprocedural analyses to work across calls
- · Doesn't increase code size
- But, doesn't eliminate direct runtime costs of call
- And it may not be as effective as inlining at cutting the "precision cost" of procedure calls

A simple approach

- Given call graph and CFGs of procedures, create a single CFG (control flow super-graph) by:
 - connecting call sites to entry nodes of callees (entries become merges)
 - connecting return nodes of callees back to calls (returns become splits)
- Cons:
 - speed?
 - separate compilation?
 - imprecision due to "unrealizable paths"

A simple approach (discussion)

Another approach: summaries (discussion)

Code examples for discussion

global a; a := 5; f(...); b := a + 10;

global b; f(p) { *p := 0; } g() { a := 5; f(&a); b := a + 10; } h() { a := 5; f(&b);

b := a + 10;

}

global a;

Another approach: summaries
Compute summary info for each procedure
 Callee summary: summarizes effect/results of callee procedures for callers used to implement the flow function for a call node
 Caller summaries: summarizes context of all callers for callee procedure used to start analysis of a procedure

Examples of summaries

MOD	
· the set of variables possibly modified by a call to a proc	
USE	
· the set of variables possibly read by a call to a proc	
MOD-BEFORE-USE	ARGS-MAY-POINT-TO
 the set of variables definitely modified before use 	 may-point-to info for formal parameters
LIVE-RESULT	RESULT-MAY-POINT-TO
 whether result may be live in caller 	 may-point-to info for the result
CONST-ARGS	PURE
· the constant values of those formals that are constant	 a pure, terminating function, without side-effect
CONST-RESULT	
 the constant result of a procedure, if it's a constant 	

Issues with summaries

- · Level of "context" sensitivity:
 - For example, one summary that summarizes the entire procedure for all call sites
 - Or, one summary for each call site (getting close to the precision of inlining)
 - Or ...
- · Various levels of captured information
 - as small as a single bit
 - as large as the whole source code for callee/callers
- · How does separate compilation work?

How to compute summaries

- · Using iterative analysis
- Keep the current solution in a map from procs to summaries
- · Keep a worklist of procedures to process
- Pick a proc from the worklist, compute its summary using intraprocedural analysis and the current summaries for all other nodes
- If summary has changed, add callers/callees to the worklist for callee/caller summaries

How to compute callee summaries

let m: map from proc to computed summary let worklist: work list of procs

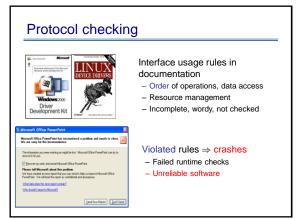
for each proc p in call graph do $m(p) := \bot$

for each proc p do worklist.add(p)

```
while (worklist.empty.not) do
  let p := worklist.remove_any;
  // compute summary using intraproc analysis
  // and current summaries m
  let summary := compute_summary(p,m);
  if (m(p) ≠ summary)
  m(p) := summary;
  for each caller c of p
     worklist.add(c)
```

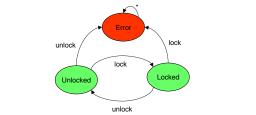
Examples

- · Let's see how this works on some examples
- We'll use an analysis for program verification as a running example





- These protocols can often be expressed as FSMs
- · For example: lock protocol



FSM protocols

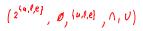
- Alphabet of FSM are actions that affect the state of the FSM
- · Often leave error state implicit
- These FSMs can get pretty big for realistic kernel protocols

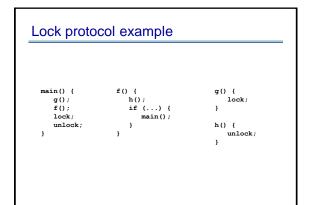
FSM protocol checking

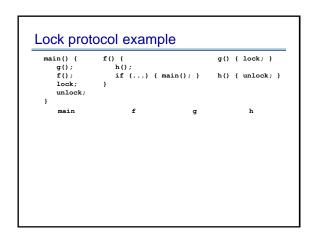
- Goal: make sure that FSM does not enter error state
- Lattice:

FSM protocol checking

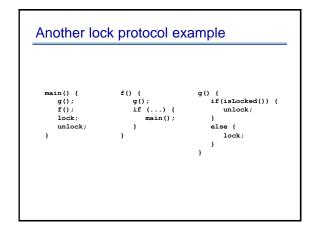
- Goal: make sure that FSM does not enter error state
- Lattice: (L, ⊥, T, ⋸, □, ∪)





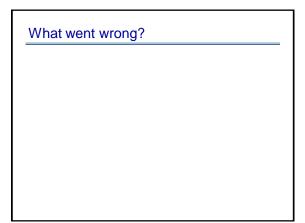


main() {	f() {				g() { la	ock;}
g(h();					
f(); ck;	if (.) {	<pre>main();</pre>	ł	h() { u	1Lock;
	ck; lock;	1					
}							
	in	f			g		h
l	ſ	ŕ	ſ	L	ſ	L	Ŷ
u	Ø	Ø	Ø	Ø	Ø	Ø	Ø
"	"	"	"	u	"	"	"
"	"	"	"	"	1	"	"
"	"	1	"	"	"	"	"
"	"	"	"	"	"	1	"
"	"	"	"	"	"	"	u
"	"	"	u	"	"	"	"
"	u	"	"	"	"	"	"
"		"	u	"	"	"	"



<pre>main() { g(); f(); lock; unlock;</pre>	f() { g(); if () { main(); } }	g() {
}		
main	f	g A
l ľ	L F	Lſ
u Ø	ØØ	ØØ
" "	" "	u "
" "	" "	″ 1
" "	1 ″	" "

<pre>main() g() f() loc unl }</pre>	;	f() { g(); if () }	{ main(); }	u	sLocked()) nlock; se { lock;
ma	in		f	g	
l	ſ	l	Ť	L	Г
u	Ø	Ø	Ø	Ø	Ø
"	"	"	"	u	"
"	"	"	"	"	1
"	"	1	"	"	"
"	"	"	"	{u,1}	"
"	"	"	"	"	{u,1}
"	"	{u,1}	{u,1}	"	"
{u,1}	{u,e}	"	"	"	"




What went wrong?

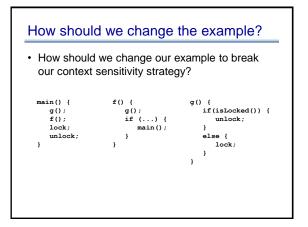
- We merged info from two call sites of g()
- Solution: summaries that keep different contexts separate
- · What is a context?

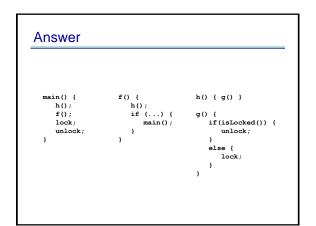
Approach #1 to context-sensitivity

- Keep information for different call sites separate
- In this case: context is the call site from which the procedure is called

Example a	again	
	f() { g(); if () { main(); } }	<pre>g() { if(isLocked()) { unlock; } else { lock; } }</pre>
main	f	g

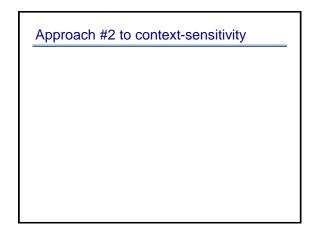







In general

- Our first attempt was to make the context be the immediate call site
- Previous example shows that we may need 2 levels of the stack
 - the context for an analysis of function f is: call site L_1 where f was called from AND call site L_2 where f's caller was called from
- Can generalize to k levels
 - k-length call strings approach of Sharir and Pnueli
 - Shiver's k-CFA



Approach #2 to context-sensitivity

• Use dataflow information at call site as the context, not the call site itself



Transfer functions

- Our pairs of summaries look like functions from input information to output information
- · We call these transfer functions
- Complete transfer functions
 contain entries for all possible incoming dataflow
 information
- Partial transfer functions

 contain only some entries, and continually refine during analysis

Top-down vs. bottom-up

- We've always run our interproc analysis top down: from main, down into procs
- For data-based context sensitivity, can also run the analysis bottom-up
 - analyze a proc in all possibly contexts
 - if domain is distributive, only need to analyze singleton sets

Bottom-up example

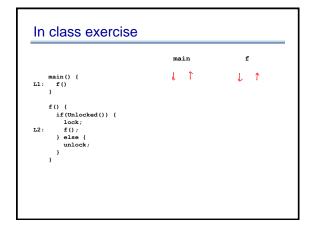
<pre>main() { f(g(); f();</pre>) { g(); if () { main(); }	g() { if(isLocked()) unlock;
<pre>lock; } unlock;</pre>		<pre>} else { lock; }</pre>
} main	f	g
T	T	T
"	"	$u \rightarrow 1$ $1 \rightarrow u$
"	$u \rightarrow 1$ $1 \rightarrow u$	"
$u \rightarrow u$ $l \rightarrow e$	"	"
″ u → u	$u \rightarrow \{1,e\}$ $1 \rightarrow u$	"
1 → e		


Top-down vs. bottom-up

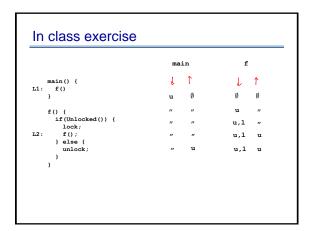
What are the tradeoffs?

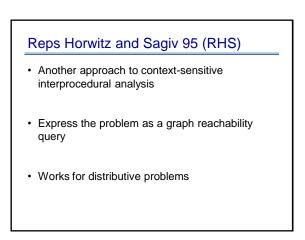
Top-down vs. bottom-up

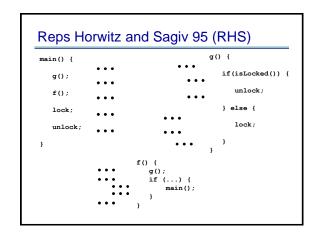
- · What are the tradeoffs?
 - In top-down, only analyze procs in the context that occur during analysis, whereas in bottom-up, may do useless work analyzing proc in a data context never used during analysis
 - However, top-down requires analyzing a given function at several points in time that are far away from each other. If the entire program can't fit in RAM, this will lead to unnecessary swapping. On the other hand, can do bottom-up as one pass over the callgraph, one SCC at a time. Once a proc is analyzed, it never needs to be reloaded in memory.
 - top-down better suited for infinite domains

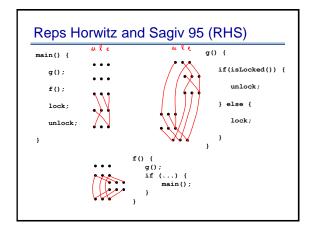


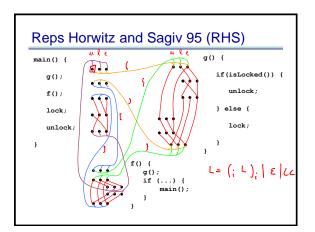










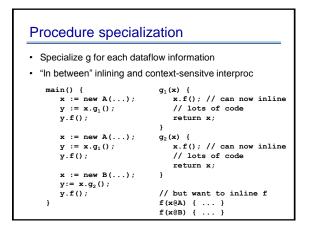


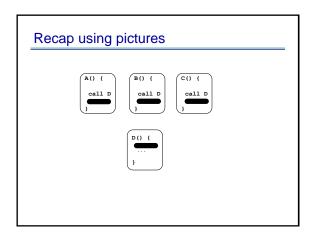
Procedure specialization

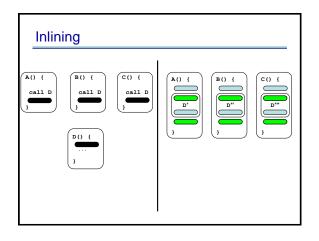
- · Interprocedural analysis is great for callers
- But for the callee, information is still merged

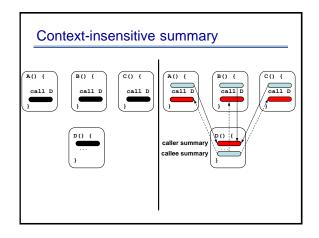
```
main() {
    x := new A(...);
    y := x.g();
    y.f();
    x := new A(...);
    y := x.g();
    y.f();
    x := new B(...);
    y:= x.g();
    y.f();
}
```

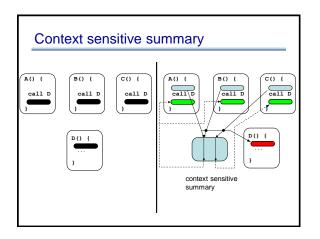
// g too large to inline g(x) { x.f(); // lots of code return x; } // but want to inline f f(x@A) { ... } f(x@B) { ... }

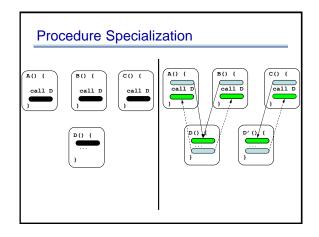












	Caller precision	Callee precision	Code bloat
Inlining			
context-insensitive interproc			
Context sensitive interproc			
Specialization			

	Caller precision	Callee precision	code bloat
Inlining	(C), because contexts are kept separate	©, because contexts are kept separate	The sector of th
context-insensitive interproc	because contexts are merged	(B), because contexts are merged	🕲 none
Context sensitive interproc	©, because of context sensitive summaries	(D), because contexts are still merged when optimizing callees	🕲 none
Specialization	O, contexts are kept separate	(C), contexts are kept separate	Some, less than inlining

Summary on how to optimize function calls

- Inlining
- · Tail call optimizations
- Interprocedural analysis using summaries
 context sensitive
 - context insensitive
- Specialization

Cutting edge research

- Making interprocedural analysis scalable
- Optimizing first order function calls
- Making inlining effective in the presence of dynamic dispatching and class loading